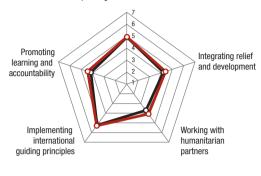
# **Switzerland**

The overall responsibility for Swiss humanitarian action rests with the Humanitarian Aid Department, a Branch of the Swiss Agency for Development and cooperation (SDC), itself a Directorate General of the Ministry of Foreign Affairs. Under its leadership, other actors, including the Swiss Army, assume subsidiary roles, Switzerland's Humanitarian Action Strategy ('Humanitäre Hilfe des Bundes, Strategie 2010) is based on a 1976 Law on Humanitarian Aid, focussing on emergency relief (rapid response), prevention and preparedness, recovery and reconstruction and advocacy. These serve to anchor humanitarian aid firmly within IHL and humanitarian principles. The Strategy refers in passing to the GHD, SDC is both a donor and an implementing agency, managing the delivery of approximately one-sixth of the annual humanitarian aid budget. Switzerland has a long humanitarian tradition and hosts many of the large multilateral humanitarian organisations that also receive strong financial backing from SDC. The humanitarian budget is channelled in roughly equal measure to bilateral programmes or Swiss NGOs (although foreign NGOs can be funded in principle), to the Red Cross Movement and to the UN. SDC offers multi-year contracts for prevention and preparedness, recovery and reconstruction issues that last between 3-5 years.

Source: Swiss Agency for Development and Cooperation, DAC Peer Review for Switzerland (OECD, 2005)

### HRI scores by pillar

Responding to humanitarian needs



## **HRI results**

| ADVANTAGES                                 | SCORE RANK |
|--|------------|
| Responding to humanitarian needs           |            |
| Impartiality                               | 6.062      |
| Integrating relief and development         |            |
| Funding to strengthen local capacity       | 4.072      |
| Working with humanitarian partners         |            |
| Funding Red Cross Movement                 | 7.001      |
| Promoting role of NGOs                     | 6.132      |
| Learning and accountability                |            |
| Support to main accountability initiatives | 6.332      |

| DISADVANTAGES                                    | SCORE RANK |
|--|------------|
| Responding to humanitarian needs                 |            |
| Distribution of funding relative to ECHO's GNA   | 2.4622     |
| Funding to priority sectors                      | 3.0521     |
| Timely funding to onset disasters                |            |
| Implementing international guiding principles    |            |
| Implementing human rights law                    | 3.4019     |
| Learning and accountability                      |            |
| Supporting accountability in humanitarian action | 5.1022     |

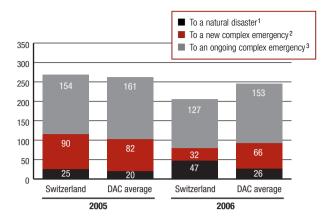
| Overview of humanitarian aid                                 | S     | Switzerland       |       | Share of total DAC (%) |  |
|--|-------|-------------------|-------|------------------------|--|
|  | 2005  | 2006 <sup>3</sup> | 2005  | 2006 <sup>3</sup>      |  |
| Total humanitarian aid, of which:                            | 267.4 | 255.2             | 2.7   | 2.4                    |  |
| Bilateral humanitarian aid <sup>1</sup>                      | 191.7 | 173.4             | 2.3   | 1.9                    |  |
| Multilateral humanitarian aid <sup>2*</sup>                  | 75.7  | 77.9              | 4.9   | 6.1                    |  |
| Official development assistance                              | 1,767 | 1,647             | 1.5   | 1.4                    |  |
| Funding to Central Emergency Response Fund**                 | n/a   | 3.9               | n/a   | 1.4                    |  |
| Other funds committed under flexible terms <sup>4***</sup>   | 0.0   | 0.2               | 0.0   | 0.1                    |  |
|  |       |                   | DAC   | DAC average            |  |
| Total humanitarian aid per capita (US\$)                     | 36    | 34                | 19    | 24                     |  |
| Total humanitarian aid / official development assistance (%) | 15.1  | 15.5              | 8.9   | 9                      |  |
| Total humanitarian aid / GNI (%)                             | 0.067 | 0.061             | 0.043 | 0.049                  |  |

Notes: All data are given in current US\$ m unless otherwise indicated.

- 1 Bilateral humanitarian aid is provided directly by a donor country to a recipient country and includes non-core earmarked contributions to humanitarian organisations but excludes category 'refugees in donor countries' (where 2006 data not available, estimated as average over last four years).
- 2 Core unearmarked humanitarian flows to UNHCR, UNICEF, WFP, UNRWA, UN/OCHA, ICRC and IFRC.
- 3 Preliminary; may include official support to asylum seekers in donor country.
- 4 Consists of IFRC's Disaster Relief Emergency Fund, Common Humanitarian Funds piloted in Sudan and Democratic Republic of Congo in 2006, Emergency Response Funds in 2006 for the DRC, Indonesia, Somalia, the Republic of Congo and Ethiopia and country Humanitarian Response Funds in 2005 for DPRK, DRC, Côte d'Ivoire and Somalia.

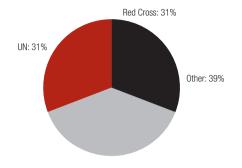
Sources: All data from OECD-DAC except: (\*) UNHCR, UNICEF, WFP, UNRWA, UN/OCHA, ICRC and IFRC; (\*\*) OCHA; (\*\*\*) OCHA, IFRC; Common Humanitarian Fund for Sudan, Common Humanitarian Action Plan DRC 2007, US Federal Reserve.

#### Response times by crisis type, 2005-2006 (days)



Notes: <sup>1</sup>Average number of days between launch date of a UN Appeal and commitment or disbursement of funds to given ongoing emergencies. <sup>2</sup>Average number of days between launch date of a UN Appeal and commitment or disbursement of funds to given new emergencies. <sup>3</sup>Average number of days between onset of natural disaster (following CRED dates) and commitment or disbursement of funds to given natural disaster. Source: OCHA/FTS (status early May 2007), Centre for Research on Epidemiology of Disasters (http://www.cred.be/).

#### Main channels of humanitarian aid, 2006

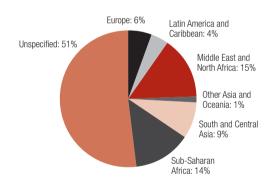


Notes: The UN category encompasses humanitarian receipts by UNHCR, UNICEF, WFP, UNRWA and UN/OCHA including CERF funding; the Red Cross category encompasses humanitarian receipts by IFRC and ICRC. 'Other' is a residual category and includes humanitarian flows to governments, Red Cross national societies, intergovernmental organisations, NGOs, private organisations and foundations. Shares are taken relative to total humanitarian aid reported in 'Overview of humanitarian aid' table. Sources: UN/OCHA, UNICEF, WFP, UNRWA, UNHCR, ICRC, IFRC, OECD.

#### Funding per emergency, 2006 Inside an Outside an US\$ m Crisis of total Appeal (%) Appeal (%) Palestinian Territories 16.2 6.1 33.4 66.6 Lebanon Crisis, July 100.0 15.4 5.8 0.0 Sudan 8.1 3.1 55.2 44.8 2.2 70.6 North Caucasus 5.7 29.4 Liberia 2.1 36.8 5.6 63.2 Sri Lanka 4.6 1.7 8.8 91.2 Pakistan 4.4 1.7 0.0 100.0 Belarus 4.2 1.6 0.0 100.0 West Africa 3.8 1.4 98.0 2.0 0.0 South Caucasus 3.8 1.4 100.0 Other 192.7 72.9 8.0 92.0 Total 100.0 264.4 13.4 86.6

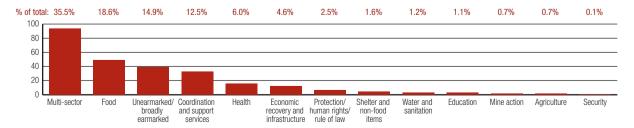
Notes: Category 'Other' includes both provision of unearmarked funds (inside an Appeal to CERF and outside an Appeal) and other miscellaneous flows (only outside an Appeal) if applicable. Source: OCHA/FTS.

### Regional distribution of funding, 2006



Note: The number of Appeals financed per region: Europe (1), Latin America and Caribbean (0), Middle East and North Africa (1), Other Asia and Oceania (0), South and Central Asia (3), Sub-Saharan Africa (10), Unspecified (1). Source: OCHA/FTS.

#### Sectoral distribution of funding, inside and outside an Appeal, 2006 (US\$ m)



Notes: 'Unearmarked/broadly earmarked' category consists of funding not yet applied by recipient agency to particular project or sector. Source: OCHA/FTS.