# HUMANITARIAN RESPONSE INDEX 2009

**DARA** 

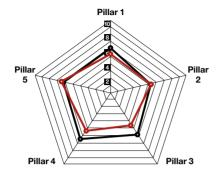
**Donor profile: Japan** 



© Copyright 2010 by DARA

# **Japan**

HRI 2009 Ranking: 19th



#### HRI 2009 scores by pillar

Pillar 1 Responding to needs

Pillar 2 Prevention, risk reduction and recovery

Pillar 3 Working with humanitarian partners

Pillar 4 Protection and International Law

Pillar 5 Learning and accountability

**-**o− Japan

OECD-DAC average

Japan dropped one position in the HRI rankings, to 19th. It best ranking by pillar was in Pillar 5 (Learning and accountability), where it moved from 17th to 12th, followed by a 13th place in Pillar 2 (Prevention, risk reduction and recovery). In Pillar 1 (Responding to needs), Japan ranked 17th, and in Pillar 3 (Working with humanitarian partners) it was placed 19th among its peers. Its worst ranking was in Pillar 4 (Protection and international law), where it ranked 20th. Japan was 18th among donors for generosity and burden sharing.

By indicator, Japan ranked 1st for monitoring adherence to quality standards, equitable distribution of funding against level of crisis and vulnerability, 5th for strengthening humanitarian response capacity, 6th for supporting monitoring and evaluation and for supporting the transition between relief, early recovery and development, and 7th for indicators on adapting to changing needs and respecting the roles of the different components of the humanitarian sector. Japan also scored well for equitable funding across crises and funding to forgotten emergencies and those with low media coverage. For the timeliness of funding to sudden onset disasters, however, Japan ranked lowest of all donors, at 23rd. It scored only slightly higher for the implementation of refugee law (22nd), respect for human rights law (21st), funding UN coordination mechanisms (21st), un-earmarked funding (21st) and funding IFRC and ICRC appeals. For all crises studied, Japan scored below the donor average, with the exception of Afghanistan, where it rated well above the donor average.

#### HRI 2009 results

Highest scores	Score*	Rank**
Responding to needs		
Equitable distribution of funding against level of crisis and vulnerability	10.00	1
Equitable distribution of funding to different crisis countries	9.83	5
Funding to forgotten emergencies and those with low media coverage	8.75	4
Equitable distribution of funding through UN appeals in accordance to the needs in the crisis	8.46	5
Learning and accountability		
Conducting evaluations	8.98	11

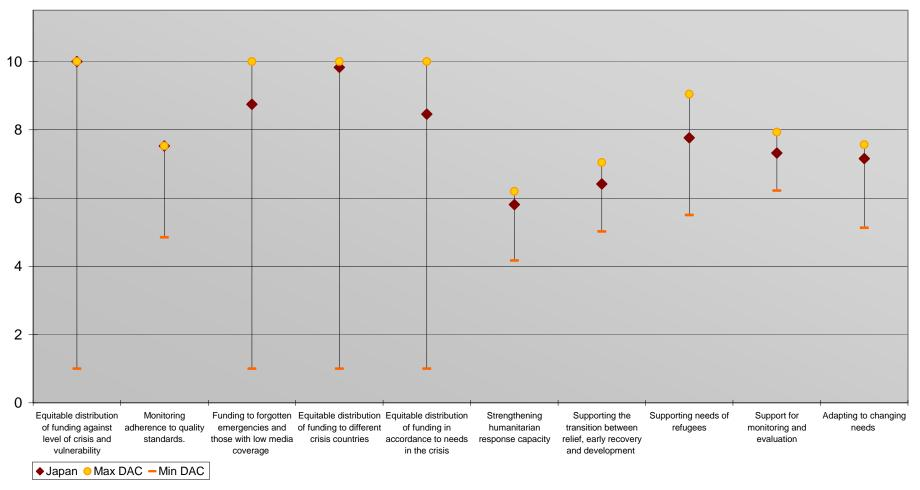
*	Based	on	HRI	ten-point	scale
---	-------	----	-----	-----------	-------

<sup>\*\*</sup> Ranking in comparison to peers

Lowest scores	Score*	Rank**
Responding to needs		
Timeliness of funding to sudden onset disasters	1.00	23
Working with humanitarian partners		
Funding to CERF and other quick disbursement mechanisms	1.03	21
Funding UN coordination mechanisms and common services	1.01	21
Protection and International Law		
Respect for human rights law	1.04	21
Implementation of refugee law	1.00	22
<u>"</u>		

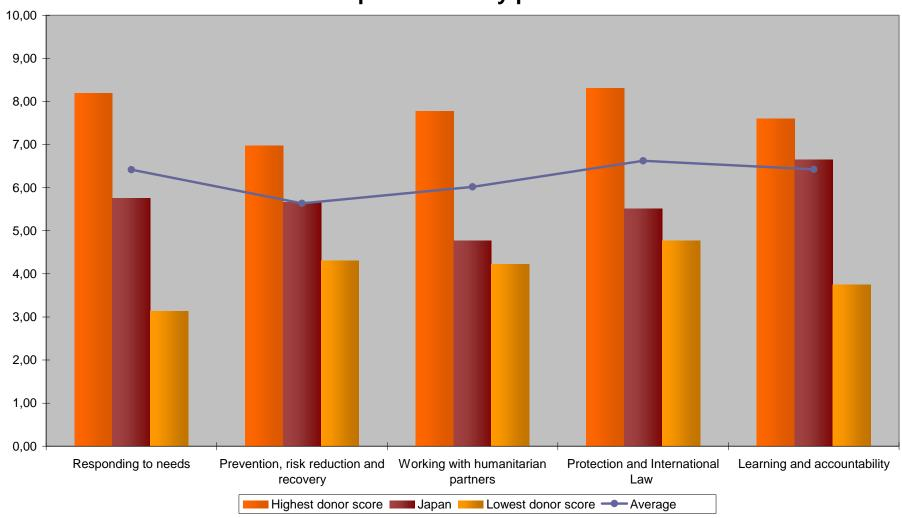
HRI Indicator			Japan		DAC	Max	Min
	1	Saving lives and maintaining human dignity	Rank 14	Score	Average	DAC	7.21
	2	Neutrality and impartiality	12	8.18 8.14	8.15 7.85	8.92 9.00	7.31 6.78
	3	Non-discrimination	16	8.40	8.31	9.37	7.33
	4	Independence from non-humanitarian objectives	17	5.45	5.95	8.11	4.69
	5	Needs-based responses	18	7.68	8.05	8.94	6.67
	6	Assessing needs	13	6.48	6.58	8.06	5.23
	7	Funding decisions based on needs assessments	15	7.24	7.44	8.23	6.04
	8	Suuport not affected by other crises	9	7.16	7.15	9.23	6.22
ar 1	9	Beneficiary involvement	15 12	6.68	6.65	7.91	4.88
Pillar	10				6.28	7.83 7.54	4.20
	12				6.42 6.76	10.00	5.06 1.00
	13				6.87	10.00	1.00
	14				6.29	10.00	1.00
	15				5.32	10.00	1.00
	16	-			4.45	10.00	1.00
	17	·			6.87	10.00	1.00
	18	1 0 0			8.70	10.00	1.00
	19	Pillar Total  Mainstreaming risk reduction and prevention into the response	<b>16</b>	<b>6.91</b> 6.44	<b>6.90</b> 6.54	<b>7.86</b> 7.17	<b>3.90</b> 4.95
	20	Crisis prevention and preparedness measures	16	6.08	6.32	7.17	4.95
	21	Strengthening local community capacity for disaster and crisis preparedness	13	7.05	7.04	7.93	5.88
ar 2	22	Supporting the transition between relief. early recovery and development	6	6.41	5.98	7.04	5.02
Pillar	23	Building local capacity to work with humanitarian actors	11	6.67	6.75	7.53	5.14
	24	Funding local capacity	8	3.66	3.12	10.00	1.00
	25	Funding international disaster risk mitigation mechanisms	11	3.35	3.80	10.00	1.00
		Pillar Total	13	5.67	5.63	6.97	4.30
	26	Adapting to changing needs	7	7.16	6.46	7.57	5.13
	27	Reliability	10	7.60	7.36	8.19	5.49
	28	Coordination	17	6.49	7.06	8.00	4.54
	29 30	Advocacy for local and government authorities to carry out their responsibilities  Support local and government authorities' coordination capacity	14	6.78	6.78	8.80	5.41
	31	Respect for the roles of the different components of the humanitarian sector	12 7	5.83 8.21	5.73 7.92	6.48 8.86	4.22 6.70
	32	Conditionality that does not comprise humanitarian action	15	7.17	7.32	8.98	5.98
ဗ	33	Flexibility	18	6.23	6.76	8.09	5.60
ar	34	Longer-term funding arrangements	14	4.61	4.78	6.29	3.50
E E	35	Strengthening humanitarian response capacity	5	5.81	5.51	6.20	4.17
	36	Funding UN coordination mechanisms and common services	21	1.01	3.28	10.00	1.00
	37	Funding to NGOs	20	2.58	4.80	10.00	1.00
	38	Funding to CERF and other quick disbursement mechanisms	21	1.03	5.61	10.00	1.00
	39	Un-earmarked funding	21	1.18	3.62	10.00	1.00
	40	Funding UN Consolidated Inter-Agency Appeals	16	3.05	6.34	10.00	1.00
	41	Funding IFRC and ICRC Appeals	21	1.58	6.88	10.00	1.00
	42	Pillar Total	19	4.77	6.02	7.77	4.22
	42	Protection  Advocacy for the respect for human rights	15	7.58	7.62	8.60	5.95
	43	Advocacy for the respect for and implementation of IHL	13 18	7.01 6.72	6.92 7.13	8.05 8.75	6.17 5.99
	45	Supporting needs of refugees	6	7.76	7.13	9.05	5.50
ar 4	46	Supporting needs of internally displaced persons	16	6.75	7.15	8.33	6.18
Pillar	47	Facilitating safe humanitarian access	7	6.85	6.57	7.35	5.43
	48	Respect for international humanitarian law	19	4.95	5.87	10.00	1.00
	49	Respect for human rights law	21	1.04	6.50	10.00	1.00
	50	Implementation of refugee law	22	1.00	4.64	10.00	1.00
	51	Pillar Total Accountability towards affected populations	<b>20</b>	<b>5.52</b> 6.75	<b>6.62</b> 6.20	<b>8.31</b> 7.58	<b>4.77</b> 4.53
	52	Transparency of funding and decision-making processes	16	5.50	5.75	7.54	4.53
	53	Evaluations of partners' programmes	17	6.59	6.69	8.26	5.50
Pillar 5	54	Support for monitoring and evaluation	6	7.32	6.87	7.93	6.22
	55	Use of recommendations from evaluations	17	5.88	6.00	7.09	4.88
	56	Promotion of good practice and quality standards	9	8.29	7.91	8.91	7.07
	57	Monitoring adherence to quality standards.	1	7.53	6.26	7.53	4.85
	58	Reporting requirements for humanitarian actors	17	7.58	7.78	8.40	6.68
	59 60	Participation and support for accountability initiatives  Conducting evaluations	18 11	2.03 8.98	4.07 6.71	10.00	1.00
	30	Pillar Total	12	6.64	6.43	7.60	3.74
					-		

## Japan: ten main strengths



Note: This graph compares the ten highest scored indicators for Japan compared to the highest and lowest scores in the DAC group.

## Japan scores by pillar



Note: This graph compares the average scores by pillar for Japan compared to the highest and lowest scores by pillar in the DAC group.